GFD ARCHITECTURAL DESIGN



BASIC PLAN PACKAGE SAMPLE

To Return Use Your Browser Back Button

Please Allow File To Load!

Please note: These files are CAD Conversions and have been reduced in size to allow your viewing. Some loss of detail is experienced however this is only on reformatted sample files and not on the pages we print and ship to our clients.

Basic Design Package:

This package is our basic plan package. This is all you will need in most areas of the country to acquire a contract to build and a building permit. Be sure to check with you local building official to make sure of the Plan Submittal requirements. It varies from State to State and in some States jurisdiction by jurisdiction.

This document is copyrighted and is the sole property of GFD Design.

You may review it; however you may not change, modify or print the file. It is a sample only.

Thank you for taking time to look us over!

GFD DESIGN ©COPYRIGHT ALL RIGHTS RESERVED

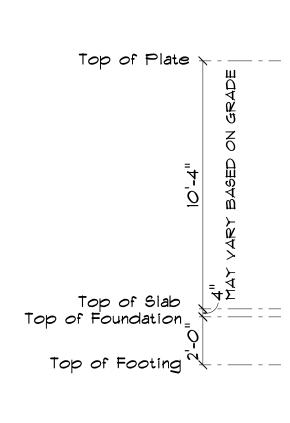


BOARD AND BATTEN

8" FASCIA 6" FRIEZE

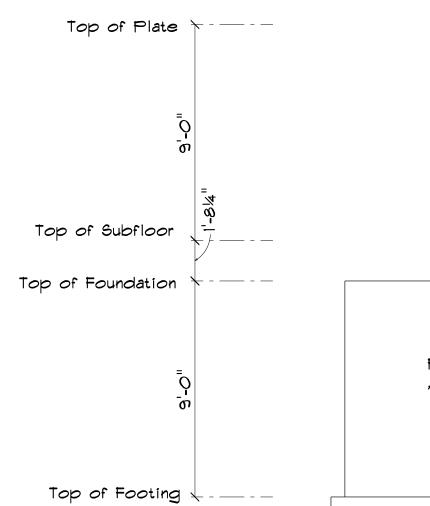
HORIZONTAL CEMENT BOARD SIDING

1x4" WOOD CORNER TRIM

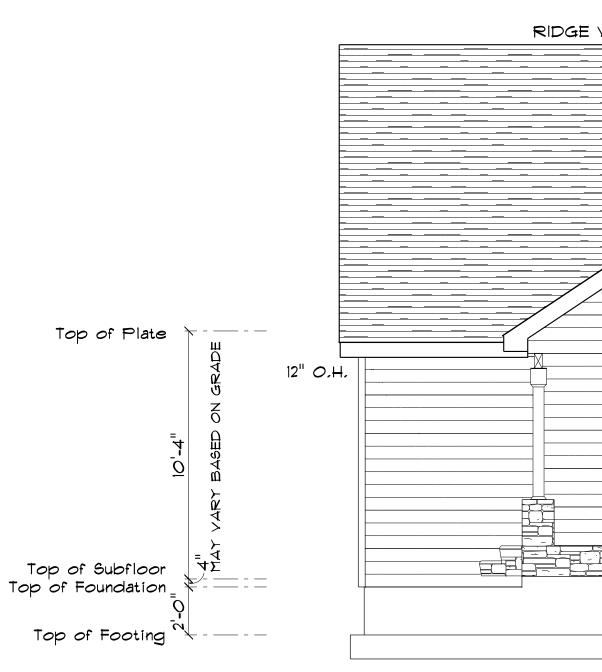




OWNERS	Basic Plan Sample	000-000-0000	
BUILD ADDRESS	Sample Street	Sample, GA 10000	
AREA SCHEDULE			
AREA NAME	SQUARE FEET		
BASEMENT	1,523.0 SQ. FT. HEATED FINISHED		
MAIN FLOOR	1,743.0 SQ. FT. HEATED		
GARAGE	532.0 SQ. FT.		
REAR PORCH	152.0 SQ. FT.		
FRONT PORCH	143.0 SQ. FT.		
SCREEN PORCH	121.0 SQ. FT.		
TOTAL	4,214.0 SQ. FT.		

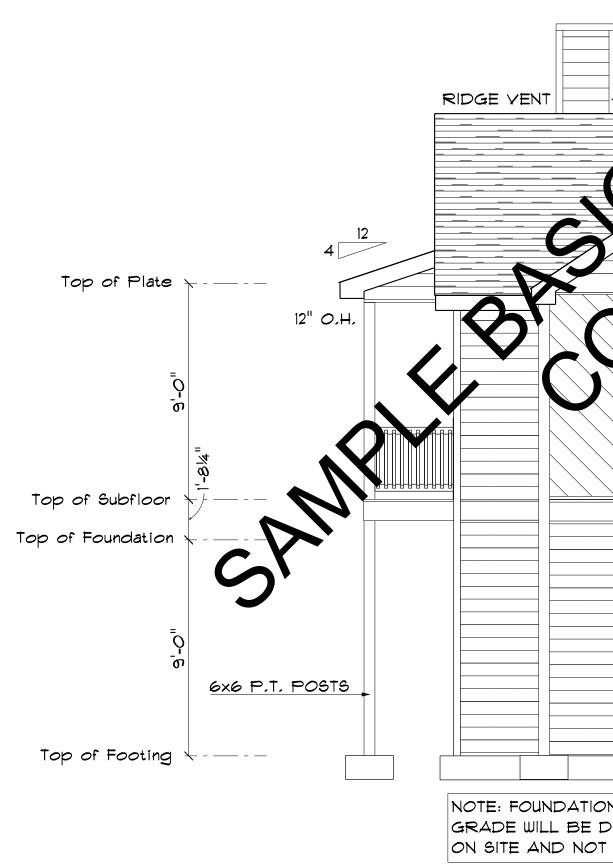




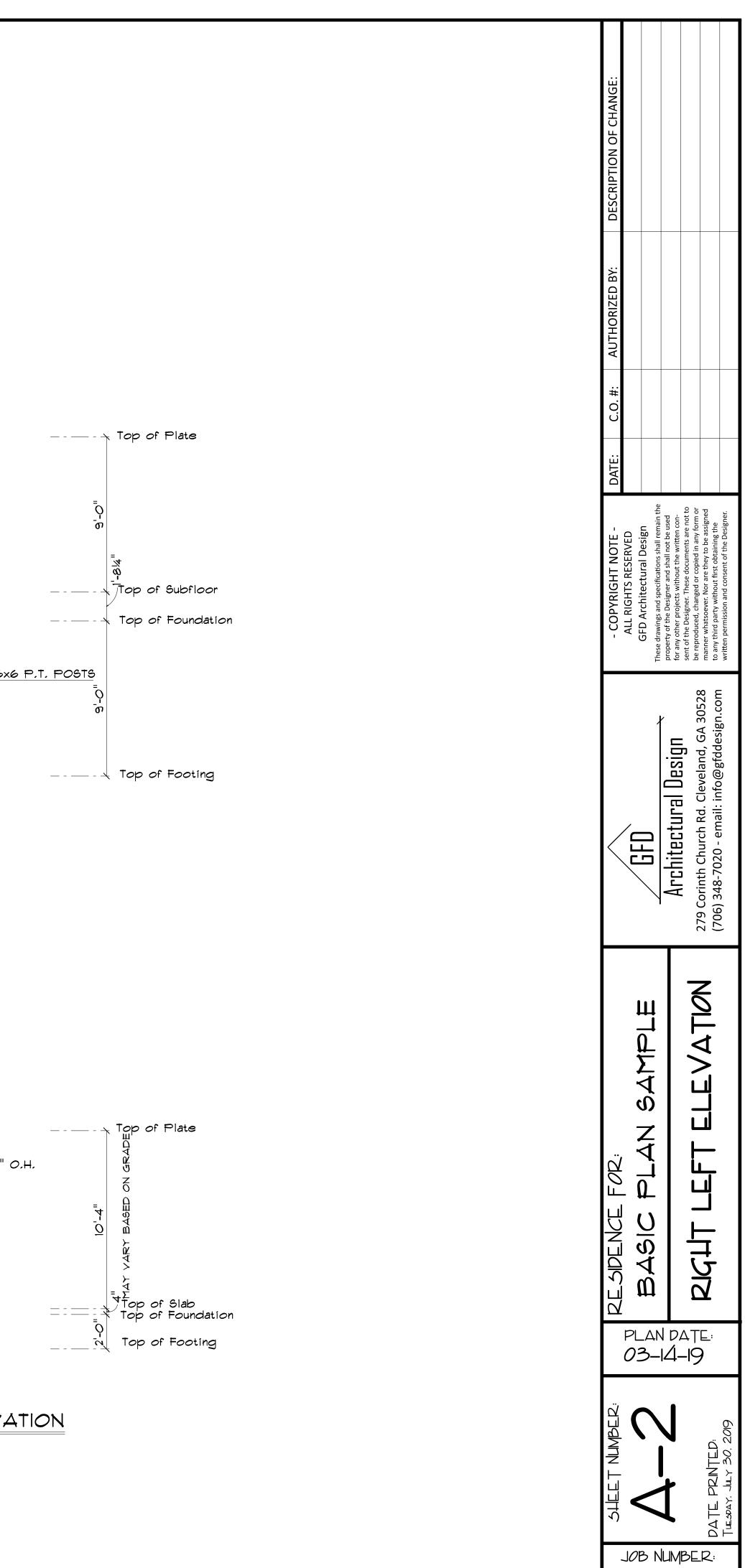


RIGHT ELEVATION BCALE: 1/4" = 1'-0"

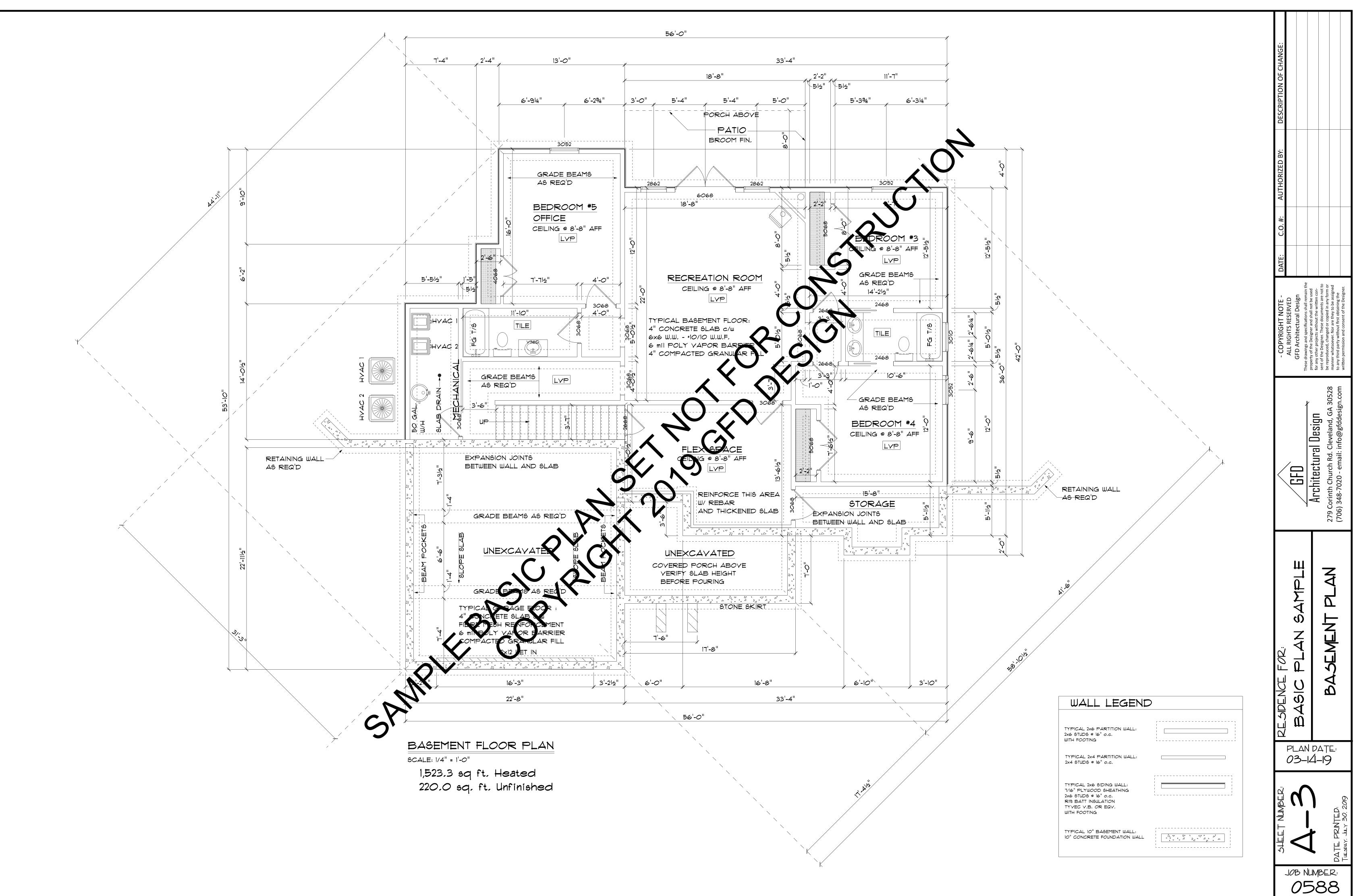
NOTE: FOUNDATION WALLS AND SLOPE OF GRADE WILL BE DETERMINED BY BUILDER ON SITE AND NOT PER PLANS.



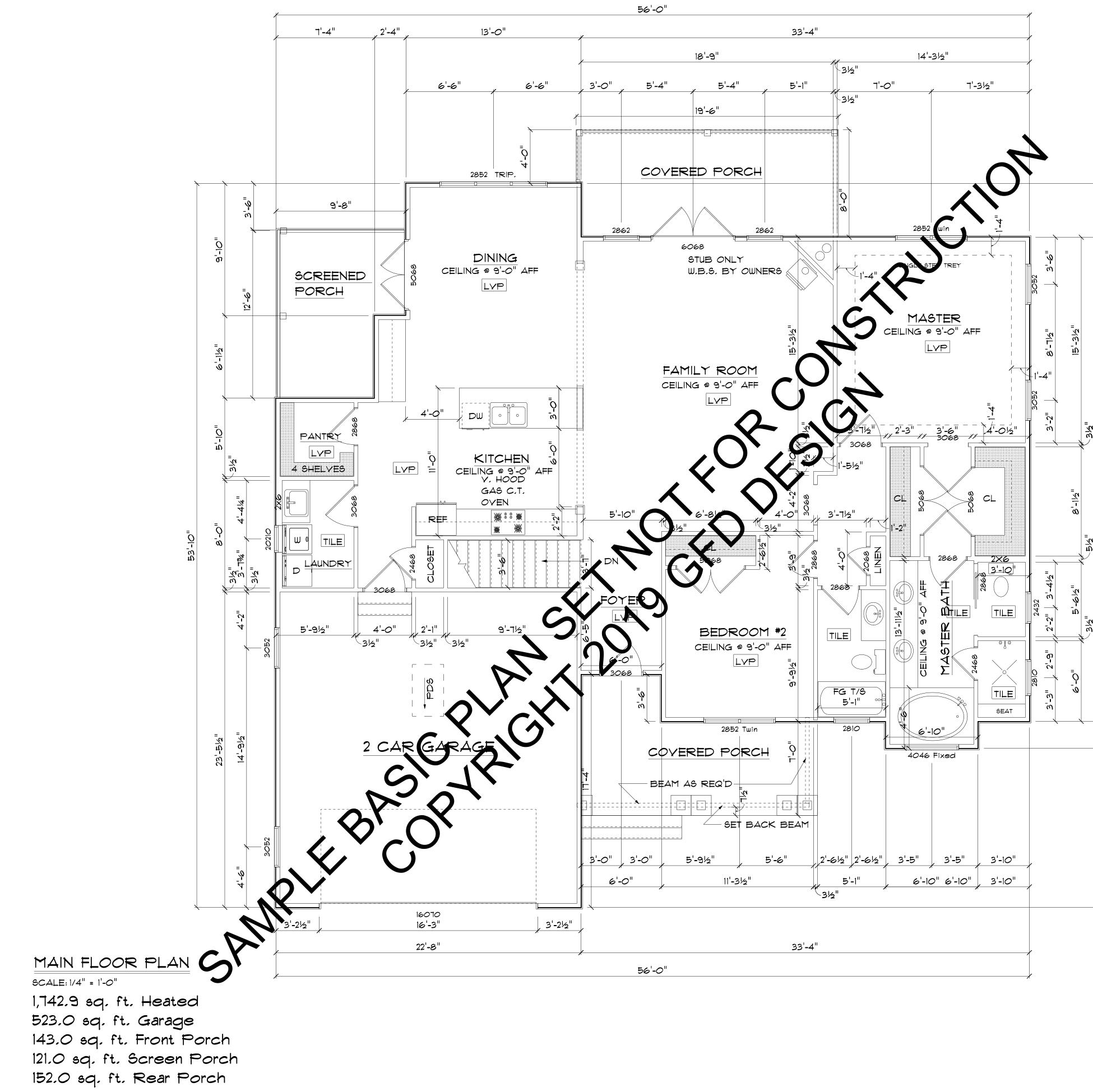
8 /ENT		12 8	
	IxIO W/DRIP EDGE		
			RIDGE VENT
		8	
SCREEN PORCH			
		RETAINING WALL AS REQ'D	
ON WALLS AND SLOPE OF DETERMINED BY BUILDER I PER PLANS.			SCALE:1/4" = 1'-0"



0588







- COPYRIGHT NOTE - DATE: C.O. #: AUTHORIZED BY: DESCRIPTION OF CHANGE:	ALL RIGHTS RESERVED		property of the Designer and small hot be used for any other projects without the written con-	sent of the Designer. These documents are not to be reproduced, changed or copied in any form or	manner whatsoever. Nor are they to be assigned to any third party without first obtaining the	written permission and consent of the Designer.
	<u> </u>	1	Architectural Vesign		279 COITIUL CITUCIT NU. CIEVEIAITU, UA 30326 a	
REJDENCE FOR:	i •		D			

Foyer	
Dining Room	
Family Room	
Kitchen	

CROWN MOULDING

Breakfast Area


Master Br.

Master Bath

WALL LEGEND	
YPICAL 2x6 PARTITION WALL: x6 STUDS @ 16" o.c.	

TYPICAL 2x4 PARTITION WALL: 2x4 STUDS @ 16" o.c.

TYPICAL 2x4 SIDING WALL: 7/16" PLYWOOD SHEATHING 2x4 STUDS @ 16" o.c. RI3 BATT INSULATION TYVEC V.B. OR EQV.



ESIDENCE FOR: BASIC PLAN SAMPLE		ROOF PLAN	
LED	Architectural Design	279 Corinth Church Rd. Cleveland, GA 30528 (706) 348-7020 - email: info@gfddesign.com	
- COPYRIGHT NOTE - DATE: ALL RIGHTS RESERVED GFD Architectural Design	These drawings and specifications shall remain the property of the Designer and shall not be used for any other projects without the written con- sent of the Designer These documents are not to	be reproduced, changed of commenced in any form or manner whatsoever. Nor are they to be assigned to any third party without first obtaining the written permission and consent of the Designer.	
C.O. #: AUTHORIZED BY:			_
IZED BY: DESCRIPTION OF CHANGE:			
OF CHANGE:			